

# **Direct Metal Solutions**

Precision production metal printing with the DMP printer series, 3DXpert® software and advanced materials



Direct Metal Printing (DMP) gives you complete design freedom to manufacture stronger parts that are light and durable. Design, test and produce metal parts that are simply not possible with standard manufacturing.

# Go Further with Direct Metal Printing

#### UNLOCK YOUR PRODUCT'S POTENTIAL

With complete design freedom, direct metal 3D printed parts can be stronger, lighter, longer lasting and higher performing than machined or cast assemblies. Manufacture superior performing products faster and at a lower cost compared to traditional fabrication methods.

#### STREAMLINE SUPPLY CHAINS

With DMP, you have complete control over your production without relying on specialty components from suppliers. Print entire assemblies on demand, with fewer components.

#### ACCELERATE TIME-TO-MARKET

Conduct R&D, develop prototypes and manufacture production parts all in the same system. DMP users design faster and shorten production times. Transform complex assemblies taking hundreds of hours to manufacture and assemble into a single high-value part printed in hours.

#### **INCREASE MANUFACTURING AGILITY**

Metal additive manufacturing requires no tooling. You are able to quickly update designs and change production to meet variable market demands.

### DMP Flex 100

### Flexible metal AM, exceptional quality

Print exceptionally detailed, high-quality parts in an automated and repeatable process ideal for R&D and serial part manufacturing at the tightest tolerances in direct metal printing. The DMP Flex 100 solution includes extensively tested parameter databases on CoCr, 316L and 17-4PH.

#### INDUSTRY'S BEST SURFACE FINISH

Reduce machining or polishing of final parts.

#### **CLEAN AND SAFE**

Sealed powder loading and recycling prevents material contamination and increases operator safety.

#### **EXCEPTIONAL MECHANICAL PROPERTIES**

Roller compaction yields higher density and uniform mechanical properties.

### **UNMATCHED PRECISION**

Print the finest features with exceptional accuracy.

#### INTEGRATED METAL PRINTING

DMP printers, 3DXpert® software and materials are fine-tuned for process reliability and repeatability.

### **DMP Flex 200**

### Professional and precise-now with 500W laser source

Outstanding accuracy, repeatability, and the industry's best surface finish, this printer is designed for applications that have intricate features and thin walls. It features an enlarged build platform for next-day delivery of finished parts. Parameter databases for 316L, CoCr and Titanium alloys are avaliable on the DMP Flex 200.

#### HIGH PERFORMANCE AT LOWER COST

The build volume and 500W laser source lead to reduced cost per part and faster delivery times. Print your high quality parts with fewer supports and visibly better surface finish, resulting in less post processing and material usage.

#### STREAMLINED DENTAL WORKFLOW

3DXpert Dental automates part orientation, support generation, labeling and nesting. Prepare quality parts in the shortest time.

# The Benefits of Direct Metal Printing



#### **CONFORMAL COOLING**

Direct integration of conformal cooling channels into this blow mold increases efficiency by 30%.



#### **ENHANCED FLUID FLOW**

For this turbine inlet guide vane, computed fluid dynamics simulation predicts a 70% reduction in shock intensity.



#### SIMPLIFIED ASSEMBLIES

Replacing a complex assembly, this single burner component contains nine under-cuttings and six internal cavities.



#### **TOPOLOGY OPTIMIZATION**

Topology optimized aerospace bracket reduces weight by 35%.



#### **REDUCED WEIGHT**

Complex lattice structures allow significant weight reduction for this combustion chamber.



#### **MASS CUSTOMIZATION**

Designed to perfectly fit the obstructed zone, this reconstruction corrects the patient's facial asymmetry.

# DMP Flex 350 and DMP Factory 350

High precision, high throughput

DMP Flex and Factory 350 offer fast build turnaround times in demanding serial production environments.

#### INTEGRATED METAL PRINTING

DMP printers, 3DXpert software and materials are fine-tuned for process reliability and repeatability.

#### STRONGER MECHANICAL PROPERTIES

Industry's lowest  $\rm O_2$  content during builds (<25 ppm) for exceptionally strong parts of high chemical purity.

#### **EXTENSIVELY TESTED MATERIALS**

Thousands of hours of parameter optimization ensure predictable and repeatable print quality with a broad range of materials.

### HIGH QUALITY POWDER MANAGEMENT

DMP Factory 350 comes with integrated and automated powder management at the same footprint as the DMP Flex 350.

# DMP Flex 350 Dual and DMP Factory 350 Dual

Achieve high quality performance even faster

DMP Flex 350 and DMP Factory 350 systems now come in a two-laser configuration, reducing build times by up to 50 percent. Boosting productivity while maintaining high quality and repeatability yields lower operational costs.

Our Dual configurations feature our signature vacuum chamber with industry-leading  $\rm O_2$  handling and an intuitive user interface with guided print cycles. Additionally, the DMP Factory 350 Dual integrates powder management into the printer.

### **DMP Factory 500**

### Modularity for a scalable factory solution

The Factory 500 Solution is comprised of modules designed to maximize efficiency in order to meet production requirements. Each module is designed to execute a specific function of the additive manufacturing process, i.e. printing (Printing Module), depowdering (Depowdering Module), recycling (Powder Recycling Module), build changeover (Build Changeover Module) and transporting (Transporter Module). The modules are fully integrated with a Removable Print Module, designed to enable continuous production workflow. The Removable Print Module is sealable to ensure an inerted powder environment throughout the whole manufacturing process. Printer modules are designed for ongoing, 24/7 printing of parts. The Depowdering Module and Powder Recycling Module are designed to efficiently depowder parts on build platforms and automatically recycle unused powder materials, respectively. Both modules can also be used to prepare a Removable Print Module for the next build. Alternatively, a Build Changeover Station can be utilized to turnover a Printing Module from one build to the next. The Build Changeover Station is a lower initial investment compared to a Depowdering Module and Powder Recycling Module and has the added flexibility that it can serve multiple printers running different materials. Conversely, the Depowdering Module and Recycling Module both feature advanced levels of automation while the Build Changeover Station involves manual operation. Finally, a Transporter Module is used to move Removable Print Modules between the other modules.

#### **SEAMLESS LARGE PARTS**

The intelligent laser configuration and 3DXpert software-driven scan technology enable the production of seamless large parts the size of the full build volume. This results in the highest surface quality for metal 3D printed parts with outstanding material properties.

#### **UNIFORM, REPEATABLE QUALITY**

The Removable Print Module provides consistent powder control, batch after batch to deliver scalable metal additive manufacturing.

#### **HIGH PRODUCTIVITY**

With a large build volume (500 x 500 x 500 mm) and high throughput enabled by multiple lasers, the DMP Factory 500 Solution delivers high productivity in metal additive manufacturing.

#### **OPTIMIZE YOUR WORKFLOW**

Workflow optimized solution for massive scalability, repeatable high-quality parts, high throughput and low total cost of operations.





# Metal Alloys for the DMP Series

3D Systems' broad range of ready-to-run LaserForm materials is formulated and fine-tuned specifically for 3D Systems DMP printers to deliver high part quality and consistent part properties. 3D Systems provides a print parameter database that has been extensively developed, tested and optimized with materials in 3D Systems' part production facilities. These facilities hold the unique expertise of printing over one million challenging metal production parts in various materials year over year. 3D Systems also employs a thorough Supplier Quality Management System to deliver consistent, monitored material quality for reliable results.



Heat exchanger with complex cooling channels in LaserForm AlSi10Mg (A)



Minireactor for scale testing built in LaserForm 17-4PH (A)



Gas burner with integrated cooling channels in LaserForm Ni718 (A)



Partials, copings and bridges production in LaserForm CoCr (C)



High corrosion resistant impeller in LaserForm 316L (A)




Blow mold with conforming holes in LaserForm Maraging Steel (B)



Turbine vane with corrosion resistance at high temperatures in Certified HX (A)



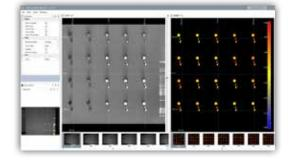
High thermal transfer heat exchanger in Certified CuCr1Zr (A)



Short wavelength EMS collimator in Certified Tungsten (A)

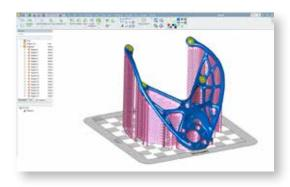


Belled end reducer in Certified CuNi30 (A)



# DMP MONITORING FOR REAL-TIME PROCESS MONITORING

Advanced Manufacturing requires close monitoring of process variables. DMP Monitoring is a process monitoring and non-destructive quality control system, providing a wealth of data for informed decisions on product quality and also serving as process traceability and documentation for highly regulated industries.



# FASTER DATA PREPARATION AND EXCEPTIONAL BUILD OPTIMIZATION

3DXpert® software, 3D Systems' precision metal printing solution, is delivered with every DMP printer. Benefit from intelligent design tools and fast build preparation, relying on the extensively tested build parameter database for your material of choice. No other software lets you localize print strategies for increased precision of metal parts.

<sup>\*</sup> Availability varies by printer model

# **Direct Metal Printers**

# Metal Additive Manufacturing with the DMP printer series





**DMP Flex 100** 

**DMP Flex 200** 

CDECTECATIONS		
SPECIFICATIONS		
Laser Power Type 100W / Fibe	er laser	500W / Fiber laser
Laser Wavelength 1070 nm		1070 nm
Build Volume (X x Y x Z) 100 x 100 x Height inclusive of build plate (3.94 x 3.94		140 x 140 x 115 mm (5.51 x 5.51 x 4.53 in)
Layer Thickness 10µm - 100	μm	10μm - 120μm
Metal alloy choices with developed print parameters:  LaserForm LaserForm LaserForm	17-4PH (B) 316L (B)	LaserForm CoCr (B) LaserForm Ti Gr5 (A) LaserForm Ti Gr23 (A) LaserForm 316L (B)
Material Deposition Roller		Roller
Repeatability x=20 µm, y=	=20 μm, z=20 μm	x=20 μm, y=20 μm, z=20 μm
Minimum Feature Size x=100 μm, y	y=100 μm, z=10 μm	x=100 μm, y=100 μm, z=10 μm
Typical Accuracy ± 0.1-0.2% v	with ± 50 μm minimum	± 0.1-0.2% with ± 50 μm minimum
SPACE REQUIREMENTS		
Dimensions, uncrated (WxDxH) <sup>4</sup> 1210 x 172	0 x 2100 mm (48 x 68 x 83 in)	1210 x 1720 x 2100 mm (48 x 68 x 83 in) + Chiller 377 x 521 x 650 mm (14.8 x 20.5 x 25.6 in)
Weight, uncrated 1300 kg (28	70 lbs)	1400 kg (3086 lbs)
FACILITY REQUIREMENTS		
Electrical Requirements 230 V / 2.7 l	kVa / single phase	230 V / 4.5 kVa / single phase + chiller 1.2 kVa / single phase
Compressed Air Requirements 6-8 bar		6-8 bar
Gas Requirements Nitrogen or	Argon, 6-8 bar	Nitrogen or Argon, 6-8 bar
Water Cooling Not require	ed, air cooling included	Chiller supplied with printer
QUALITY CONTROL		
DMP Monitoring na		na
CONTROL SYSTEM AND SOFTWARE		
Software Tools	3DXpert® all-in-one softwa	are solution for metal additive manufacturing
Control Software PX Control	•	PX Control V3
Operating System Windows 10	0	Windows 10
Input Data File Formats ————	——— All CAD formats, e.g. IGES, STEP, ST	L, native read formats incl PMI data, all Mesh formats —————
Network Type and Protocol Ethernet 1	Gbps, RJ-45 Plug	Ethernet 1 Gbps, RJ-45 Plug
ACCESSORIES		
Interchangeable Build Modules na		na
Volume Reduction Kit na		Optional
POWDER MANAGEMENT		
Powder Management Optional ex	ternal	Optional external
Material Loading Manual		Manual
<b>CERTIFICATION</b> CE		CE

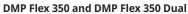
<sup>&</sup>lt;sup>1</sup> Maximum laser power at powder layer is typical 450W for 500W lasers <sup>2</sup> Set up A <sup>3</sup> Set up B <sup>4</sup> Height exclusive of signal tower

# **Direct Metal Printers**

### Metal Additive Manufacturing with the DMP printer series











DMP Factory 350 and DMP Factory 350 Dual

			<b>,</b>		
SPECIFICATIONS					
Laser Power Type	DMP Flex 350: 500W / Fiber	laser <sup>1</sup>	DMP Factory 350: 500W / Fib	per laser¹	
· · · · · · · · · · · · · · · · · · ·	DMP Flex 350 Dual: 2x 500W / Fiber laser <sup>1</sup>		DMP Factory 350 Dual: 2 x 500W / Fiber laser <sup>1</sup>		
Laser Wavelength	1070 nm				
Build Volume (X x Y x Z) Height inclusive of build plate	275 x 275 x 420 mm (10.82 x 10.82 x 16.54)			1070 nm 275 x 275 x 420 mm (10.82 x 10.82 x 16.54 in)	
Layer Thickness	Adjustable, minimum 5 μm	, typical values: 30, 60, 90 μm	Adjustable, minimum 5 μm, typical values: 30, 60, 90 μm		
Metal alloy choices with developed print parameters:	LaserForm Ti Gr1 (A) <sup>2</sup> LaserForm Ti Gr5 (A) <sup>2</sup> LaserForm Ti Gr23 (A) <sup>2</sup> Certified Tungsten <sup>2</sup> Certified A6061-Ram2 <sup>3</sup> Certified CuNi30 <sup>3</sup> LaserForm AlSi10Mg (A) <sup>3</sup> LaserForm AlSi7Mg0.6 (A) <sup>3</sup> LaserForm Ni625 (A) <sup>3</sup>	LaserForm Ni718 (A) <sup>3</sup> LaserForm 17-4PH (A) <sup>3</sup> LaserForm 316L (A) <sup>3</sup> LaserForm CoCrF75 (A) <sup>3</sup> LaserForm Maraging Steel (A) <sup>3</sup> Certified Scalmalloy <sup>3</sup> Certified M789 <sup>3</sup> Certified HX Certified CuCr 2.4	LaserForm Ti Gr1 (A) <sup>2</sup> LaserForm Ti Gr5 (A) <sup>2</sup> LaserForm Ti Gr23 (A) <sup>2</sup> Certified CuNi30 <sup>3</sup> LaserForm AlSi10Mg (A) <sup>3</sup> LaserForm AlSi7Mg0.6 (A) <sup>3</sup> LaserForm Ni625 (A) <sup>3</sup> LaserForm Ni718 (A) <sup>3</sup>	LaserForm 316L (A) <sup>3</sup> LaserForm CoCrF75 (A) Certified Scalmalloy <sup>3</sup> Certified M789 <sup>3</sup> Certified HX Certified CuCr2.4 Certified GRCop-42 Certified CuCr1Zr	
Metal alloy options for dual laser configurations:	LaserForm Ti Gr5 (A) <sup>2</sup> LaserForm Ti Gr23 (A) <sup>2</sup> LaserForm AlSi10Mg (A) <sup>3</sup> LaserForm AlSi7Mg0.6 (A) <sup>3</sup>	LaserForm 316L <sup>3</sup> LaserForm CoCrF75 (A) LaserForm Maraging Steel <sup>3</sup> Certified M789 <sup>3</sup>	LaserForm Ti Gr5 (A) <sup>2</sup> LaserForm Ti Gr23 (A) <sup>2</sup> LaserForm AlSi10Mg (A) <sup>3</sup> LaserForm AlSi7Mg0.6 (A) <sup>3</sup> LaserForm 316L (A) <sup>3</sup>	LaserForm CoCrF75 (A) Certified M789³ Certified CuCr2.4 Certified GRCop-42 Certified CuCr1Zr	
Material Deposition	Soft blade recoater		Soft blade recoater		
Repeatability	$\Delta x (3\sigma) = 60 \text{um}, \Delta y (3\sigma) = 60$	$\Delta x (3\sigma) = 60 \text{um},  \Delta y (3\sigma) = 60 \text{um},  \Delta z (3\sigma) = 60 \text{um}$		$\Delta x (3\sigma) = 60 \text{um},  \Delta y (3\sigma) = 60 \text{um},  \Delta z (3\sigma) = 60 \text{um}$	
Minimum Feature Size	200 μm	200 μm		200 μm	
Typical Accuracy	± 0.1-0.2% with ± 100 μm m	inimum	± 0.1-0.2% with ± 100 μm mi	nimum	
SPACE REQUIREMENTS					
Dimensions, uncrated (WxDxH)	2360 x 2400 x 2870 mm (93	x 95 x 113 in) <sup>4</sup>	2360 x 2400 x 3480 mm (93 x 94 x 137 in)		
Weight, uncrated	Approx. 4200 kg (9240 lbs)		Approx. 4900 kg (10800 lbs)		
FACILITY REQUIREMENTS					
Electrical Requirements	400 V/15 KVA/50-60Hz/3 ph	ase	400 V/15 KVA/50-60Hz/3 pha	ase	
Compressed Air Requirements	6-10 bar		6-10 bar		
Gas Requirements	Argon, 4-6 bar			Argon, 4-6 bar	
Water Cooling	Chiller supplied with printer	Chiller supplied with printer		Chiller supplied with printer	
QUALITY CONTROL					
DMP Monitoring	Optional		Optional		
CONTROL SYSTEM AND SOFTWAR	E				
Software Tools	3	DXpert® all-in-one software solutio	on for metal additive manufacti	uring	
Control Software	DMP Software suite		DMP Software suite		
Operating System	Windows 10 IoT Enterprise		Windows 10 IoT Enterprise		
Input Data File Formats	———— All CAD fo	——————————————————————————————————————		ead formats incl PMI data, all Mesh formats —————	
Network Type and Protocol	Ethernet 1 Gbps, RJ-45 plug		Ethernet 1 Gbps, RJ-45 plug		
ACCESSORIES					
Interchangeable Build Modules	Optional secondary Removable Print Modules (RPMs) for fast material changeover		Not applicable, targeted at v with one single material	olume production	
Volume Reduction Kit	Optional		Optional		
POWDER MANAGEMENT					
Powder Management	Optional external		Integrated		
Material Loading	Manual		Manual, Semiautomatic		
CERTIFICATION	CE, NRTL		CE, NRTL		

<sup>&</sup>lt;sup>1</sup> Maximum laser power at powder layer is typical 450W for 500W lasers <sup>2</sup> Set up A <sup>3</sup> Set up B <sup>4</sup> Height exclusive of signal tower

### **Direct Metal Printers**

### Metal Additive Manufacturing with the DMP printer series



**DMP Factory 500** 

PECIFICATIONS	
Laser Power Type	3 x 500W / Fiber laser <sup>1</sup>
Laser Wavelength	1070 nm
Build Volume (X x Y x Z) Height inclusive of build plate	500 x 500 x 500 mm (19.7 x 19.7 x 19.7 in)
Layer Thickness	Adjustable, min. 5 $\mu$ m, max. 200 $\mu$ m, typically 120 $\mu$ m
Metal alloy choices with developed print parameters:	LaserForm Ti Gr23 (A) LaserForm AlSi10Mg (A) LaserForm Ni718 (A) Certified HX (A)
Material Deposition	Soft tube recoater, optional soft blade recoater
Repeatability	$\Delta x (3\sigma) = 75$ um, $\Delta y (3\sigma) = 75$ um, $\Delta z (3\sigma) = 75$ um
Minimum Feature Size	300 μm

#### **SPACE REQUIREMENTS**

Typical Accuracy

Dimensions, uncrated (WxDxH) <sup>4</sup>	3010 x 2350 x 3160 mm (118.5 x 92.5 x 124.5 in)

Weight, uncrated 8232 kg (18148 lb)

#### **FACILITY REQUIREMENTS**

Electrical Requirements	400 V/20 KVA/50-60Hz/3 phase
Compressed Air Requirements	6-10 bar
Gas Requirements	Argon, 6-10 bar
Water Cooling	2 chillers supplied with printer

### **QUALITY CONTROL**

DMP Monitoring Included

### CONTROL SYSTEM AND SOFTWARE

Software Tools	3DXpert all-in-one software solution for metal additive manufacturing	
Control Software	DMP Software suite	
Operating System	Windows 10 IoT Enterprise	
Input Data File Formats	Native CAD files, STEP, IGES, ACIS Parasolid, STL	
Network Type and Protocol	Ethernet 1 Gbps, RJ-45 plug	

 $\pm$  0.1-0.2% with  $\pm$  100  $\mu m$  minimum

### ACCESSORIES

Interchangeable Build Modules	Depowdering Module / Powder Recycling Module / Parking module / Transporter module /
	Removable Print Module / Build Changeover Station

### POWDER MANAGEMENT

Powder Management	Powder Recycling Module, Inline sieving prior to layer deposition
Material Loading	Manual, Semiautomatic

**CERTIFICATION** CE, NRTL

Maximum laser power at powder layer is typical 450W for 500W lasers 2 Set up A 3 Set up B 4 Height exclusive of signal tower

Warranty/Disclaimer: The performance characteristics of these products may vary according to product application, operating conditions, material combined with, or with end use. 3D Systems makes no warranties of any type, express or implied, including, but not limited to, the warranties of merchantability or fitness for a particular use.



